BONANZA WEALTH MANAGEMENT RESEARCH



21st March 2024

Amber Enterprises India Ltd. - BUY

CMP : Rs. 3,283 Target Price : Rs. 4,728 Upside : 43%+

Stop Loss: Rs. 2,775 (Closing basis)

Investment Thesis

- Amber Enterprises India Ltd (AMBER), is India's largest contract manufacturer of air conditioners and is primarily engaged in the manufacturing and assembly of Room Air Conditioners (RACs) and key functional and reliable RAC components. AMBER has focused on backward integration and forayed into induction motor manufacturing and Printed Circuit Board Assembly (PCBA) manufacturing. This has created a significant competitive advantage enabling AMBER to capture 29.4% market share as at the end of Q2FY24 in RAC industry.
- To create new growth avenues, AMBER has been actively expanding the operations in the Electronics Division (ED) and Railway Sub-systems & Mobility Division (Rail) as a part of AMBER 2.0 (ED) and AMBER 3.0 (Rail). This is also diversifying the business and improving the margin profile as ED and Rail businesses have meaningfully higher profitability.
- AMBER acquire majority stake of 60% in Ascent Circuits Pvt. Ltd. (ACPL), through ILJIN Electronics a subsidiary of AMBER. ACPL is a leading player engaged in the manufacturing of PCB catering to marquee customers such as ISRO, BEL, BHEL, Automotive, Telecom, Consumer Electronics clients both multinational & domestic. This acquisition will help Amber strengthen the ED Business.
- Additionally, AMBER has entered a MoU with South Korea's, Korea Circuit, through ACPL. This will enhance the capability of ACPL for providing solutions to Mobile & Semiconductor industry.
- In Jan-24, IL JIN Electronics incorporated a 50% JV with "Noise" creating to manufacture, assemble and design its wearables & and other smart electronics products. This JV is expected to generate revenues of up to Rs. 500 crs at full capacity.
- SIDWAL, another subsidiary of AMBER, which is part of Rail business entered into a strategic alliance with Titagarh Rail Systems Limited (TRSL), to create JV for the supply of railway component and subsystem business. Additionally, both companies to jointly invest along with Invitalia (Government of Italy) in Titagarh Firema to expand their business into the European markets.

Financials

• The Revenue for 9MFY24, was flat at Rs. 3,924 crs over the same period last year. However, the contribution from the Rail and ED division has improved and therefore management is optimistic about the topline growth.

Particulars	FY22	FY23	FY24E	FY25E	FY26E
Revenue (Rs in Crs)	4,240	6,980	8,313	9,559	10,229
EBITDA (Rs in Crs)	309	471	549	597	736
EBITDA Margin	7.3%	6.7%	6.6%	6.2%	7.2%
Adj. PAT (Rs in Crs)	111.3	163.8	207.3	243.5	388.7
Adj. EPS (Rs.)	32	47	62	72	115
PE Multiple (x)	108.8	39.1	71	60	34.57
RoE (%)	6.7	9.1	10.0	10.5	14.34

Stock Data		
Market Cap (Rs. Crs)	11,068	
Market Cap (\$ Mn)	1,332	
Shares O/S (in Crs)	3.37	
Avg. Volume (3 month)	2,01,118	
52-Week Range (Rs.)	4,615 / 1,762	

Shareholding Pattern			
Promoters	40.31		
FIIs	28.29		
Institutions	14.67		
Others (incl. body corporate)	16.73		

Key Ratios		
Div Yield (%)	NA	
TTM PE (x)	76.8	
ROE (%)	8.75	
TTM EPS (Rs.)	42.2	

Stock Performance			
Performance (%)	1M	6M	1Yr
ABSOLUTE	-20.1	8.6	69.8
NIFTY SMALL	-9.8	15.7	62.0
190 -		سمر	M

NIFTYSMALL

- AMBER

- Rail contributed Rs. 76 crs with EBITDA margin of 21.3% in 9MFY24 of the consolidated EBITDA against Rs. 71 crs of 9MFY23. Similarly, ED division contributed Rs. 36 crs with EBITDA margin at 4.8% in 9MFY24.
- ED and Rail business continues to gain revenue share accounting for 19.3% and 9.1% of 9MFY24 revenues up from 18.1% and 7.9% in 9MFY23.

Key Business Highlights

- Incorporated in 1990, AMBER is the country's largest contract manufacturer of RAC and RAC components. It has also diversified operation in the ED and Rail business to unlock new growth.
- The clientele of AMBER includes reputed RAC brands like Daikin, LG, Samsung, Toshiba, and Bluestar.
- The ED has seen substantial traction growing to Rs. 515 crs in H1FY24 from Rs. 449 crs in H1FY23.
- The orderbook of Rail Business as at the end of Q2FY24 was Rs. 1,140 and management expects Rail business to double in two years.
- AMBER has applied for the PLI scheme. The audit of the PLI scheme has started and the incentives are expected to commence from Q4FY24.
- Divisional Performance 9MFY24:

Division	Revenue (Rs. Crs)	EBITDA (Rs. Crs)
Consumer Durables	2,810	174
Electronics	757	36
Railway Sub-systems	357	76

Valuation

The share of AMBER slumped after the mixed bag result, on a consolidated basis, on account of lower margins and slow growth in the consumer durables segment. However, the growth in ED and Rail was substantial. Additionally, the management is optimistic regarding the outlook of these segment and will be the drivers for growth in the coming quarters.

Therefore, considering above, we are assigning a **BUY** rating for **AMBER** with a **target price** of **Rs. 4,728**, translating to an **upside** of **43+%**.

Risk & Concern

- Prolonged slowdown in the RAC industry
- Change in the stance of the policy support by government.
- Economic slowdown.

Graphs & Charts

Figure 1: Net Sales Trend (Rs. In Crs)

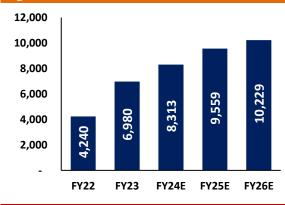


Figure 2: EBITDA & EBITDA Margins Trend

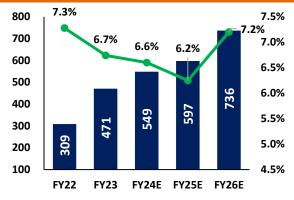


Figure 3: Segment-wise Breakup (9MFY24)

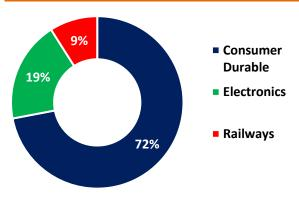


Figure 4: EPS Trend



Disclosure: M/s. Bonanza Portfolio Ltd here by declares that views expressed in this report accurately reflect view point with subject to companies/securities. M/s. Bonanza Portfolio Ltd has taken reasonable care to achieve and maintain independence and objectivity in making any recommendations. The Analysts engaged in preparation of this Report or his/her relative: - (a) do not have any financial interests in the subject company mentioned in this Report; (b) do not own 1% or more of the equity securities of the subject company mentioned in the report as of the last day of the month preceding the publication of the research report; (c) do not have any material conflict of interest at the time of publication of the Report. The Analysts engaged in preparation of this Report:- (a) have not received any compensation from the subject company in the past twelve months; (b) have not managed or co-managed public offering of securities for the subject company in the past twelve months; (c)have not received any compensation for investment banking or merchant banking or brokerage services from the subject company in the past twelve months; (d) have not received any compensation for products or services other than investment banking or merchant banking or brokerage services from the subject company in the past twelve months; (e) has not received any compensation or other benefits from the subject company or third party in connection with the Report; (f) has not served as an officer, director or employee of the subject company; (g) is not engaged in market making activity for the subject company.

M/s. Bonanza Portfolio Ltd is a registered Research Analyst under the regulation of SEBI, the year 2014. The Regn No. INH100001666 and research analyst engaged in preparing reports is qualified as per the regulation's provision.

Disclaimer: This research report has been published by M/s. Bonanza portfolio Ltd and is meant solely for use by the recipient and is not for circulation. This document is for information purposes only and information / opinions / views are not meant to serve as a professional investment guide for the readers. Reasonable care has been taken to ensure that information given at the time believed to be fair and correct and opinions based thereupon are reasonable, due to the nature of research it cannot be warranted or represented that it is accurate or complete and it should not be relied upon as such. If this report is inadvertently send or has reached to any individual, same may be ignored and brought to the attention of the sender. Preparation of this research report does not constitute a personal recommendation or take into account the particular investment objectives, financial situations, or needs of individual clients. Past performance is not a quide for future performance. This Report has been prepared on the basis of publicly available information. internally developed data and other sources believed by Bonanza portfolio Ltd to be reliable. This report should not be taken as the only base for any market transaction; however this data is representation of one of the support document among other market risk criterion. The market participant can have an idea of risk involved to use this information as the only source for any market related activity. The distribution of this report in definite jurisdictions may be restricted by law, and persons in whose custody this report comes, should observe, any such restrictions. The revelation of interest statements integrated in this analysis are provided exclusively to improve & enhance the transparency and should not be treated as endorsement of the views expressed in the analysis. The price and value of the investments referred to in this report and the income from them may go down as well as up. Bonanza portfolio Ltd or its directors, employees, affiliates or representatives do not assume any responsibility for, or warrant the accuracy, completeness, adequacy and reliability of such information / opinions / views. While due care has been taken to ensure that the disclosures and opinions given are fair and reasonable, none of the directors, employees, affiliates or representatives of M/s. Bonanza portfolio Ltd shall be liable. Research report may differ between M/s. Bonanza portfolio Ltd RAs and other companies on account of differences in, personal judgment and difference in time horizons for which recommendations are made. Research entity has not been engaged in market making activity for the subject company. Research analyst has not served as an officer, director or employee of the subject company. Research analyst have not received any compensation/benefits from the Subject Company or third party in connection with the research report.

M/s. Bonanza Portfolio Ltd at Bonanza House, Plot No. M-2, Cama Industrial Estate. Walbhat Road, Goregaon (E), Mumbai – 400063 Web site: https://www.bonanzaonline.com

Research Analyst Regn No. INH100001666

SEBI Regn. No.: INZ000212137

BSE /NSE/MCX: | CASH | DERIVATIVE | CURRENCY DERIVATIVE | COMMODITY SEGMENT |

| CDSL: | 120 33500 | NSDL: | IN 301477 | | PMS: INP 000000985 | AMFI: ARN -0186